### Online Coaxial / Twisted Pair Surge Protection Device ITEM NO.: SP001, SP001P, SP001VP, SP001VPD, SP002, SP002VPD, SP002VPD, SP003, SP004, SP005, SP006, SP016C, SP016T

Application for protects equipment from high voltage surges such as lightning strikes. UL grounding requirements for coaxial cable offer protection from hazardous voltages that may occur on the shielding. Because of the physical length of ground wires, UL grounding systems may appear as an open circuit to lightning caused, high frequency surges and provide no protection from these surges getting into a home and destroying CATV converters, TV sets, VCR, Camera etc.

#### Features:

- Performs a different function than grounding requirements.
- Protects equipment from high voltage surges from nearby lightning strikes.
- Two stage protection: AC/DC 130V, AC/DC 12V
- Wide range of applications: CCTV system, Antenna of Television, satellite receivers, FM receivers, video camera, monitors, mulitiplexers & Quad processor, VCR, etc.

#### SP001 Coaxial Surge Protection Device BNC Connector

BNC male to BNC female. Hi Frequency for both CCTV and CATV use.

#### SP001P Power Surge protection Device

Two stage protection, AC/DC 130V 2 pin terminal for power input to 2 pin terminal for power output. Max power input AC 40V(MAX), DC 56V(MAX)

#### SP001VP Video & Power Surge Protection

Two stage protection, AC/DC 130V, AC/DC12V 3 pin terminal + BNC male to 4 pin terminal + BNC female. Max power input AC 40V(MAX), DC 56V(MAX).

#### SP001VPD Video, Power, Data Surge Protection

Two stage protection, AC/DC 130V, AC/DC 12V 5 pin terminal + BNC male to 4 pin terminal + BNC female. Max power input AC 40V(MAX), DC 56V(MAX).

#### SP002 Coaxial Surge protection Device F Connector

F male to F female. Hi Frequency for both CCTV and CATV use.

#### SP002VP Video & Power Surge Protection

Identical as SP001VP, but F connector to instead of BNC

#### SP002VPD Video, Power, Data Surge Protection

Identical as SP001VPD, but F connector to instead of BNC

#### SP003 UTP Video Surge protection Device RJ45 Connector

RJ45 Jack to RJ45 Jack Two pairs protection Protects UTP twisted pair transmission products

**SPO04 UTP Data Surge protection Device Terminal Connector** Terminal connector to terminal connector. Perfect for video or data signal protection

#### SP005 Video and Data Surge Protection Device

BNC Female + Terminal to BNC Female + Terminal Perfect for speed dome camera & control signal.

#### SP006 Network Surge Protection Device

RJ45 Jack to RJ45 Jack

Four pairs protection

Perfect for Network, PC modem, server...etc

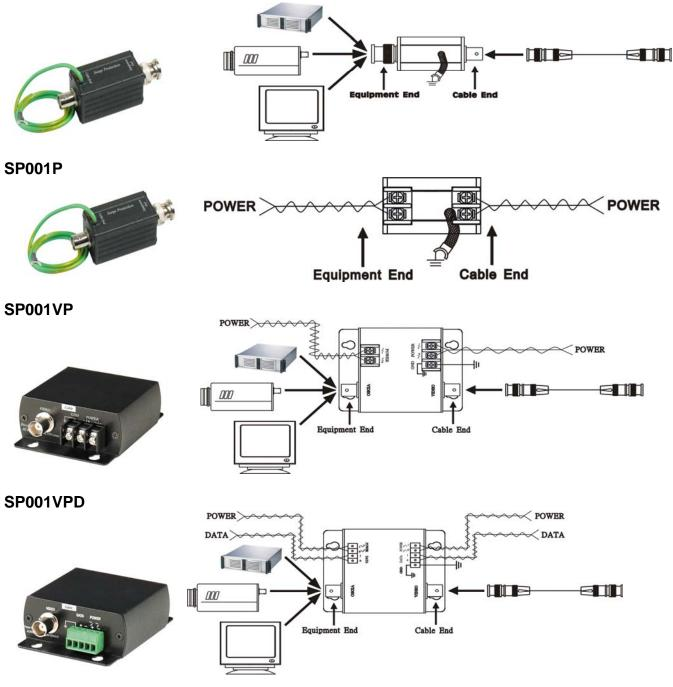
Protects UTP Twisted Pair products (TTA111AV multifunction transceiver) or any computer equipment with utilizing networking cable.

## SP016 Video Surge Protection For DVR in 1U Rack Mounting Panel

SP016C: 16 BNC female to 16 BNC female, SP016T: 16 Terminal connector to 16 terminal connector.

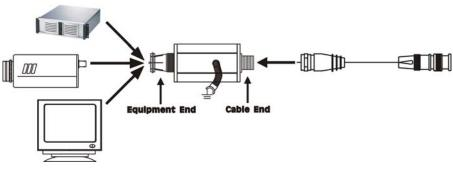
Provide protection for DVR, multiplexers or any equipment with multiple video inputs.

#### Installation View: SP001



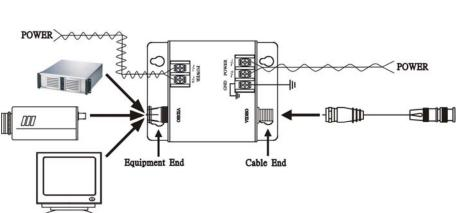
SP002





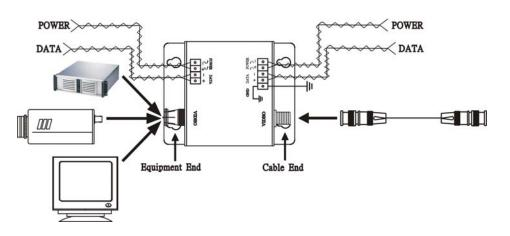
SP002VP





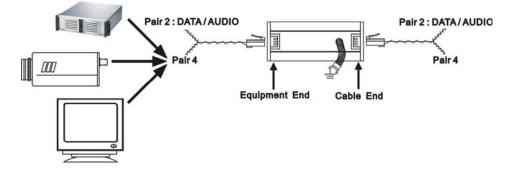
SP002VPD





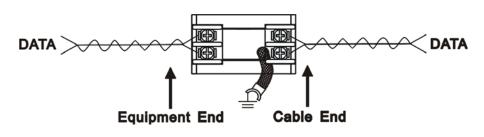
SP003

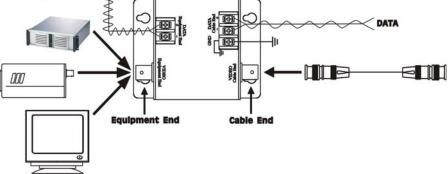




SP004

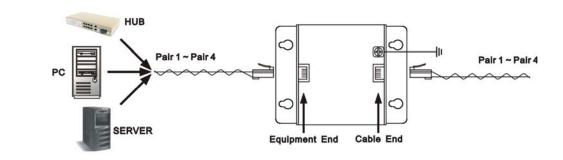






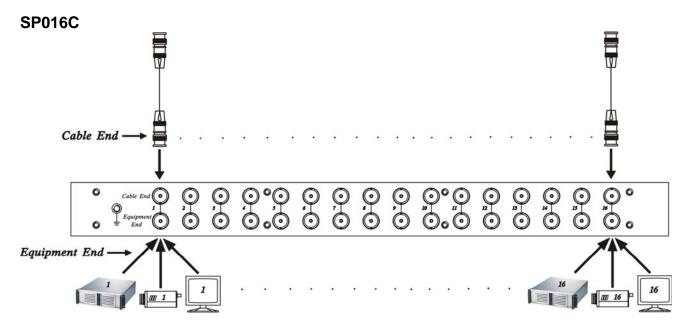
SP006

SP005

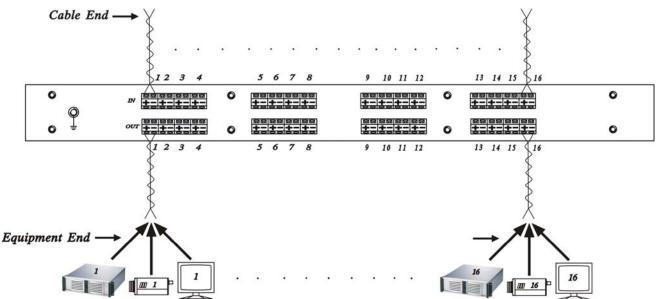


SP016C / SP016T





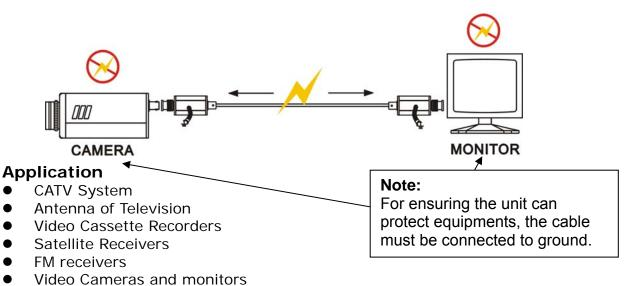




	RJ - 45 Jack			
PAIR 2	PIN	Color	Function	
	1	W-O	S2	
PAIR 1 PAIR 3 PAIR 4	2	0	S1	
	3	W-G	Audio +	
	4	BL	A1	
	5	W-BL	A2	
	6	G	Audio -	
	7	W-BR	Video +	
	8	BR	Video -	

\* SP003 Pair2 , Pair4 with surge protection.

\* SP006 all 4 pairs with surge protection.



Multiplexers and Quad Processor

# Specification:

ITEM NO.	SP001	SP002	SP003	SP004	SP005	SP006
Surge Protection Attack Time	1 ns					
Maximum Surge Current	4 KV					
Surge Life	300 surges of 100Amps					
Normal Resistance Across Coax	10,000 ΜΩ					
Surge Resistance	Approx. 0Ω					
BAND PASS	0~1 GHZ					
Power Passing Capability	130V AC / DC, 65 Vrms at10 Amps					
Insertion Loss	Less than 0.2 dB					
Return Loss (75 ohms)	16dB					
Connectors	BNC	F	RJ45	Terminal	Terminal & BNC	RJ45
Dimensions W x H x D mm	78x25x25	78x25x25	85x25x25	65x25x25	87x67x27	87x67x27
WEIGHT g	80	80	90	65	136	134

ITEM NO.	SP001P	SP001VP/SP002VP	SP001VPD/SP001VPD
Surge Protection Attack Time	1 ns		
Maximum Surge Voltage	4 KV		
Surge Life	300 surges of 100Amps		
Normal Resistance Across Coax	10,000 ΜΩ		
Surge Resistance	Approx. 0Ω		
BAND PASS	0~1 GHZ		
Power Passing Capability	130V DC / AC, 65 Vrms at10 Amps		
Insertion Loss	Less than 0.2 dB		
Return Loss (75 ohms)	16dB		
Power IN Put	AC 40V(MAX), DC56V(MAX)		
Connectors	Terminal		
Dimensions W x H x D mm	65x25x25	87x67x27	87x67x27
WEIGHT g	65	136	136

ITEM NO.	SP016C	SP016T	
Surge Protection Attack Time	1 ns		
Maximum Surge Current	4 KV		
Surge Life	300 surges of 100Amps		
Normal Resistance Across Coax	10,000 ΜΩ		
Surge Resistance	Approx. 0Ω		
BAND PASS	0~1 GHZ		
Power Passing Capability	130V DC / AC, 65 Vrms at10 Amps		
Insertion Loss	Less than 0.2 dB		
Return Loss (75 ohms)	16dB		
Connectors	BNC	Terminal	
Dimensions mm	482x170x 44mm standard 1U Rack Panel		
WEIGHT g	1200	1200	